

Five Lessons from the 2011 Federal Election



Prepared for:

The Market Research and Intelligence Association Ottawa Chapter

September, 2011





Methodology

- Results come from five waves of INNOVATIVE's Canada 20/20 panel. Four waves were conducted during the 2011 federal election and a final wave was conducted in May following the election.
- A total of 4,617 panelists responded to one or more waves.
- The Canada 20/20 Panel is recruited from a wide variety of sources to be representative of the known distribution of Canadians by age, gender, region and language.
- Results are weighted according to Census data and RDD telephone results to ensure that the sample is representative of the age, gender, region and party identification breakdown of the Canadian population to provide results that are intended to approximate a probability sample.
- Each panelist is provided with a unique URL in their invitation so that only invited panel members are able to complete any specific survey. Each URL can only be used to complete one survey.





Free Trade Revisited The Foundation for Tory Success



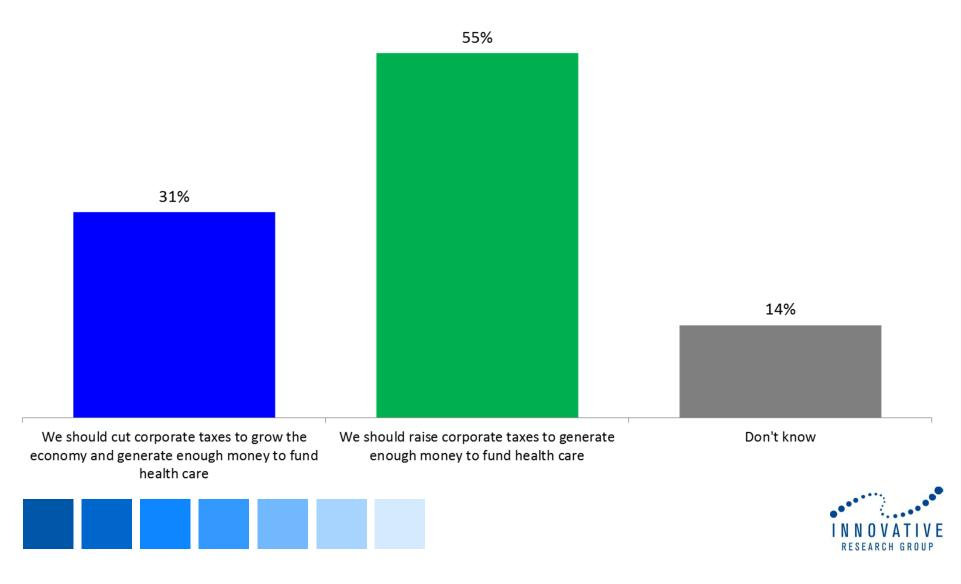


Minority support Conservative position on corporate

taxes

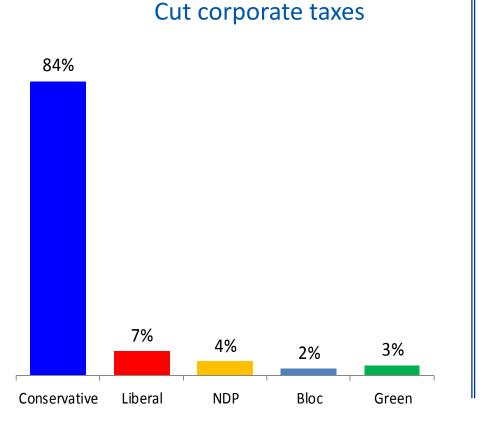


All the major parties in this campaign are promising 6% per year increases in transfers to pay for health care, but they disagree on the best way to increase government revenues to be able to afford those increases. Which statement is closest to your point of view?

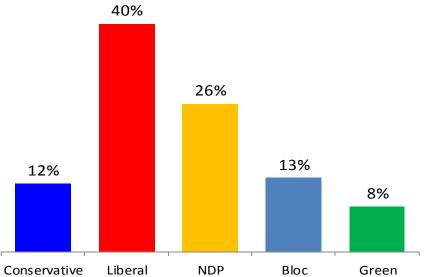


Almost all who support Conservative corporate tax position will vote Conservative; opponents split

All the major parties in this campaign are promising 6% per year increases in transfers to pay for health care but they disagree on the best way to increase government revenues to be able to afford those increases. Which statement is closest to your point of view?







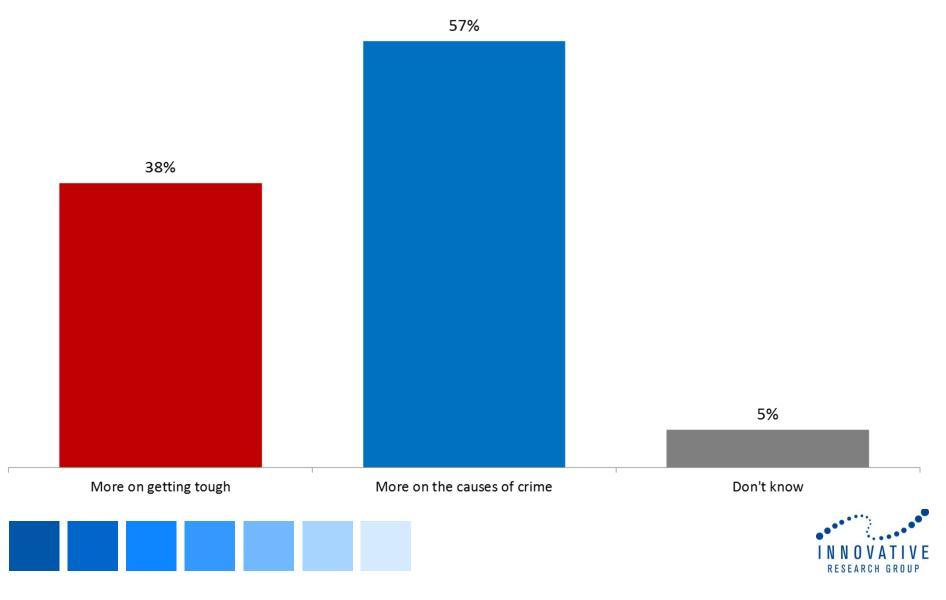




Minority support Conservative approach on crime

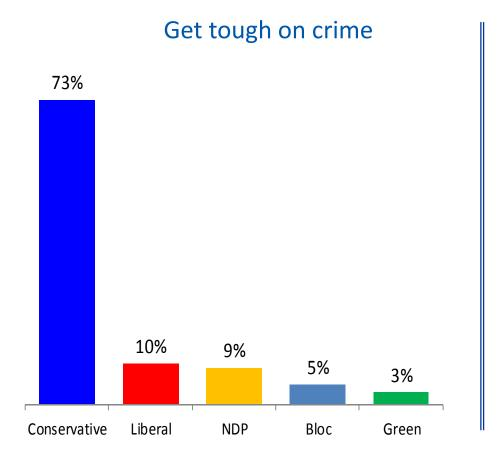
Q

If the government introduces new policies to deal with crime, should it focus more on getting tougher on crime or should it focus more on dealing with the causes of crime?

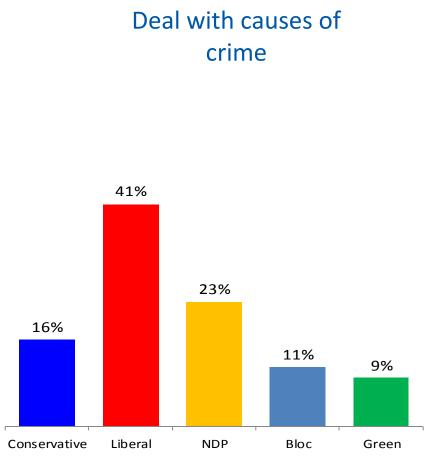


Tough on crime supporters vote Conservative, those who want to deal with causes split between opposition parties

If the government introduces new policies to deal with crime, should it focus more on getting tougher on crime or should it focus more on dealing with the causes of crime?



Q







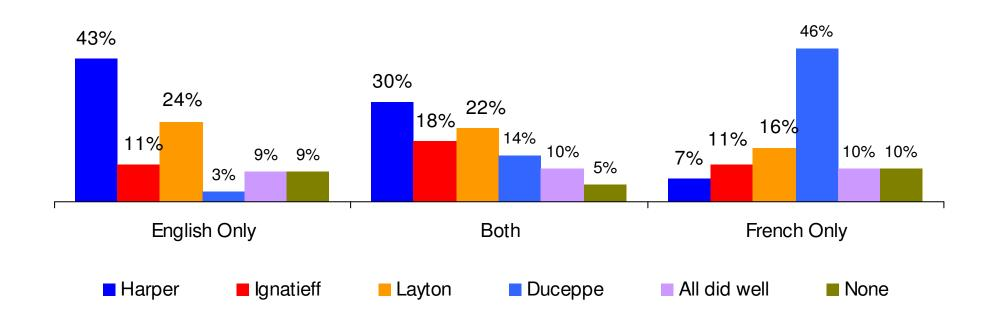
What Triggered the NDP Breakthrough





Not the Debate!

In your opinion, which leader did the best in that debate?







Although Layton Scored Points with Liberals and Greens that may have paid-off later

In your opinion, which leader did the best in that debate?

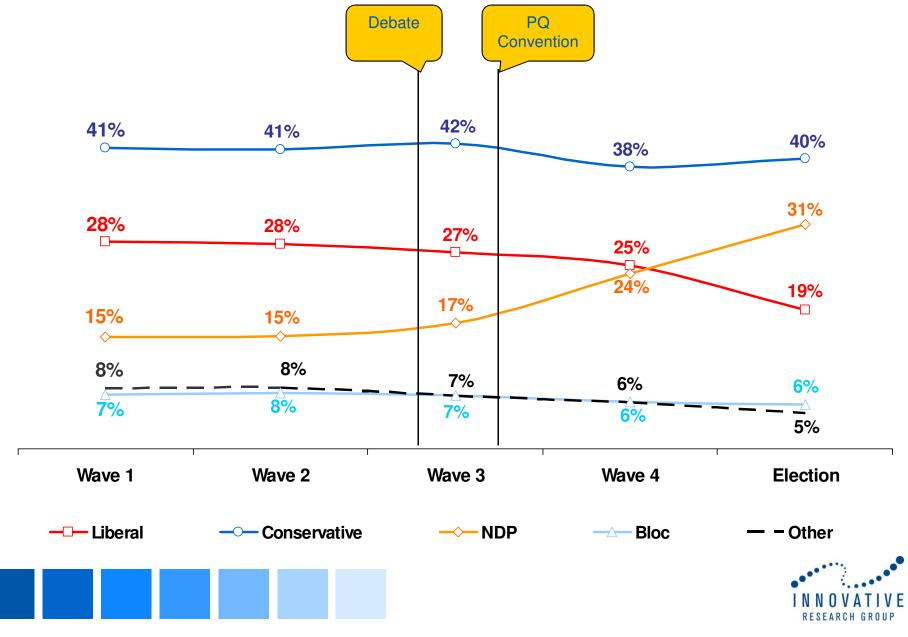
	Conservative	Liberal	NDP	Bloc	Green	Undecided
Harper	78%	4%	5%	2%	7%	17%
Ignatieff	1%	32%	6%	10%	4%	6%
Layton	6%	21%	57%	10%	33%	25%
Duceppe	1%	8%	9%	67%	13%	8%
All did well	6%	15%	10%	6%	7%	12%
No one	9%	20%	13%	6%	36%	33%



Ο



Key Shift Occurred In Quebec the Weekend AFTER the Debates



NDP biggest initial gains in Quebec came primarily from ¹² soft federalists, soft sovereignists more on board at start

Q

DECIDED VOTE: Are you very favourable, somewhat favourable, somewhat opposed, or very opposed to Quebec sovereignty, that is Quebec is no longer a part of Canada?

Wave 1							
Very favourable		Somewhat favourable	Somewhat opposed	Very opposed	Total		
Conservative	7%	12%	10%	39%	21%		
Liberal	7%	4%	23%	32%	19%		
NDP	6%	39%	21%	12%	14%		
Bloc	81%	46%	26%	3%	37%		
Green	0%	0%	21%	10%	7%		
Other	0%	0%	0%	4%	2%		

Wave 4							
	Very favourable	Somewhat	Somewhat	Very opposed	Total		
		favourable	opposed				
Conservative	4%	9%	6%	40%	19%		
Liberal	5%	0%	27%	20%	14%		
NDP	13%	53%	49%	29%	31%		
Bloc	77%	38%	12%	3%	30%		
Green	0%	0%	6%	6%	4%		
Other	1%	0%	0%	3%	2%		






What Happened Then? A Marketing Lesson for Campaigners





Theoretical Set of Car Choices





My Consideration Set



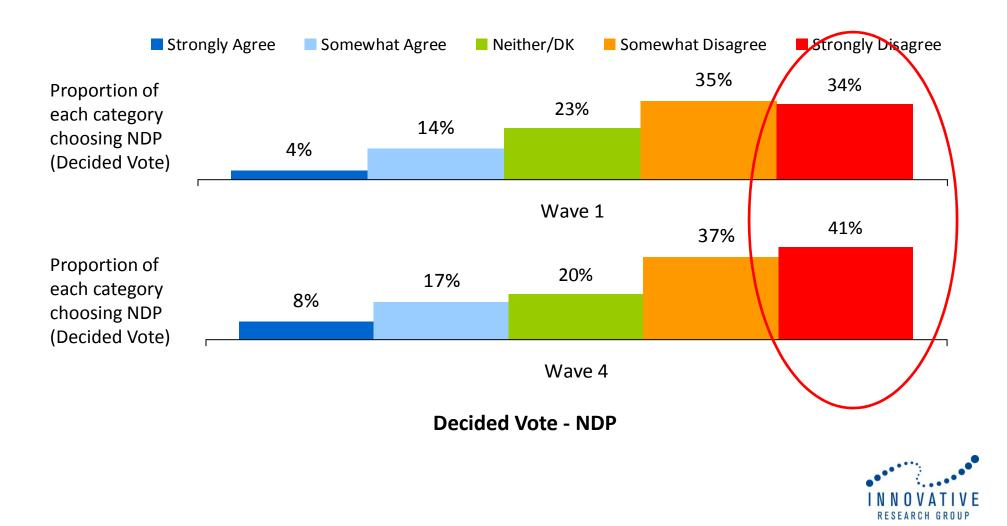






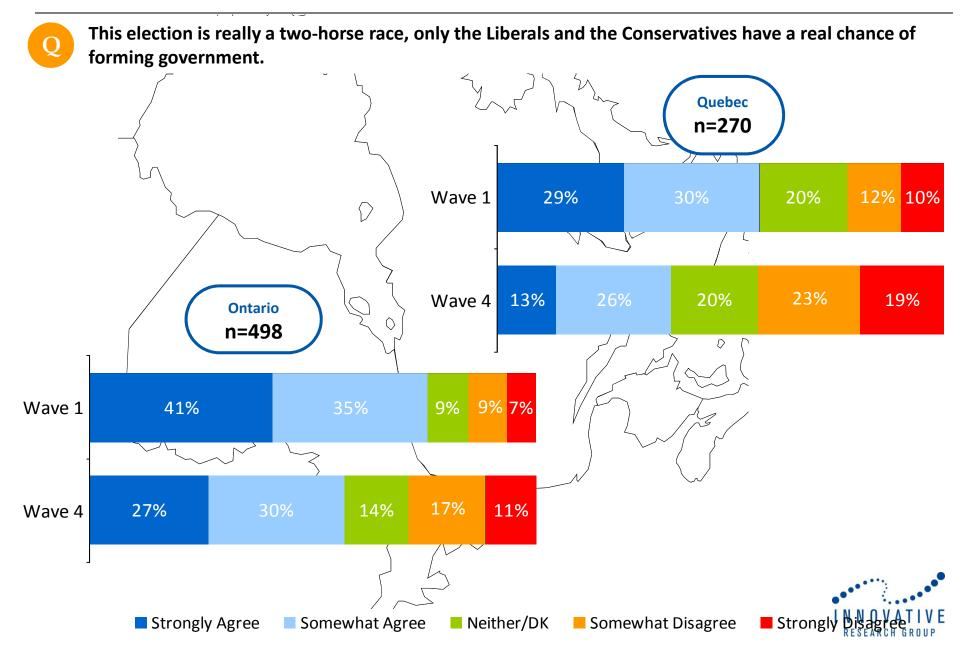
Federal Election – NDP Vote By Belief Election 'Really a Two-Horse Race'

This election is really a two-horse race, only the Liberals and the Conservatives have a real chance of forming government.



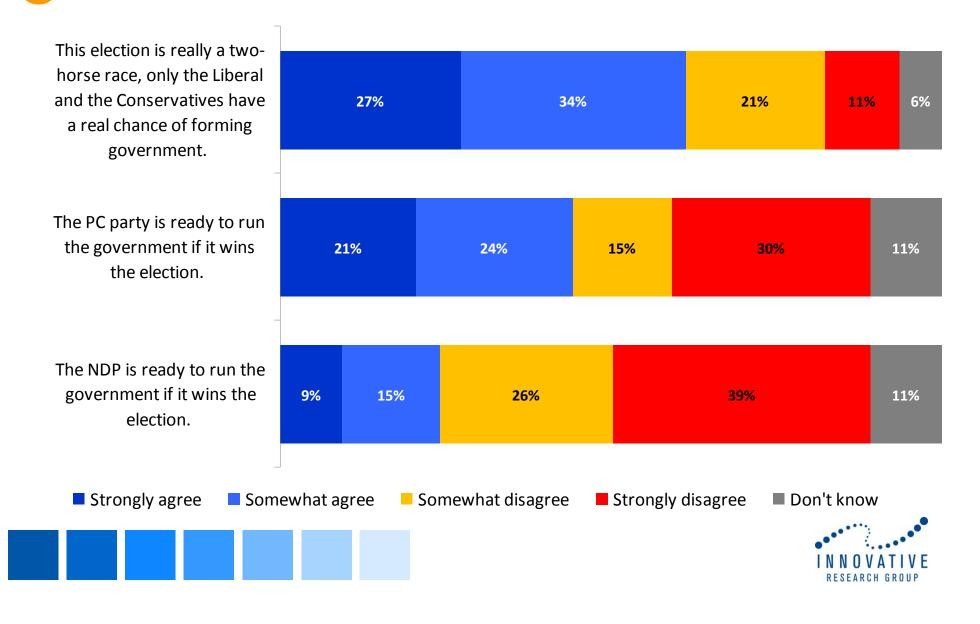
16

2011 Federal Election Tracking



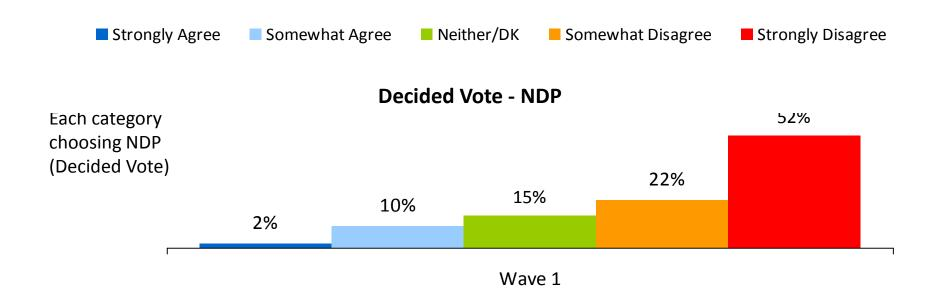
It's Happening Again Now in Ontario

Do you agree or disagree with the following statements: (Ontario Only - August 2011)



Ontario Election – NDP Vote By Belief Election 'Really a Two-Horse Race'

This election is really a two-horse race, only the Liberals and the Conservatives have a real chance of forming government.





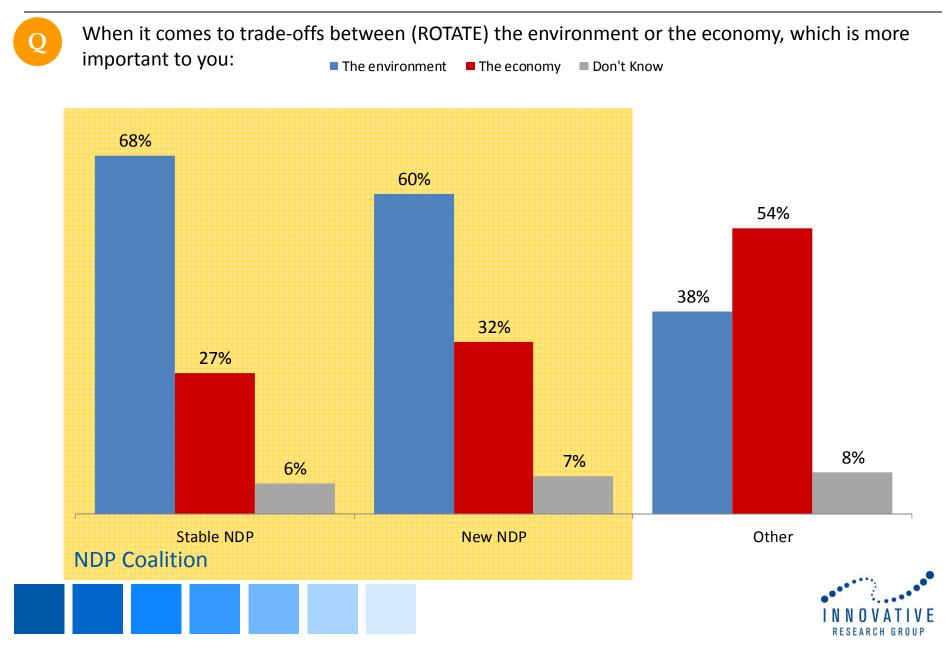
19

Will the Breakthrough Last?

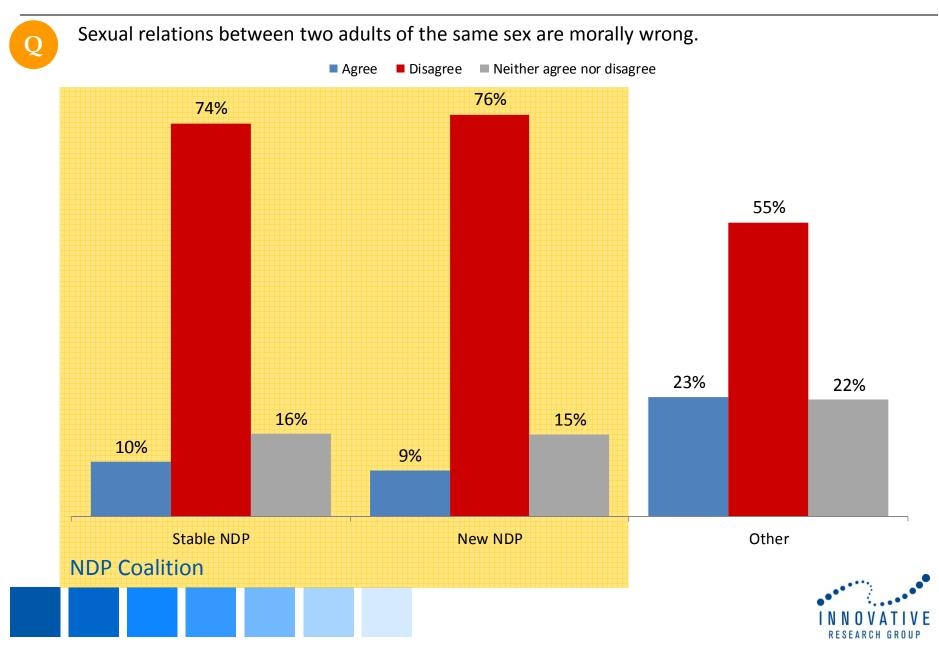




NDP Find Consensus on 'Progressive' Agenda

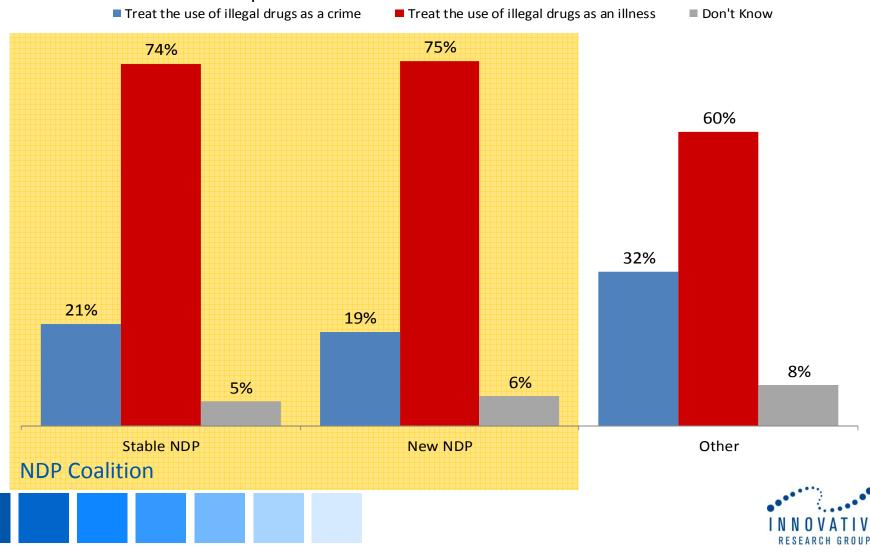


More Consensus

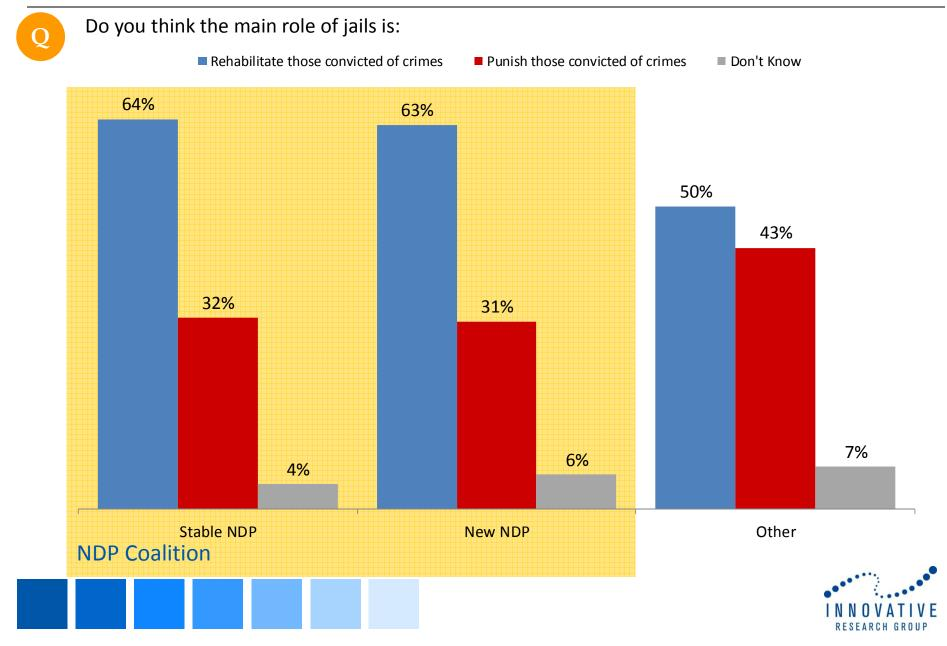


And Again ...

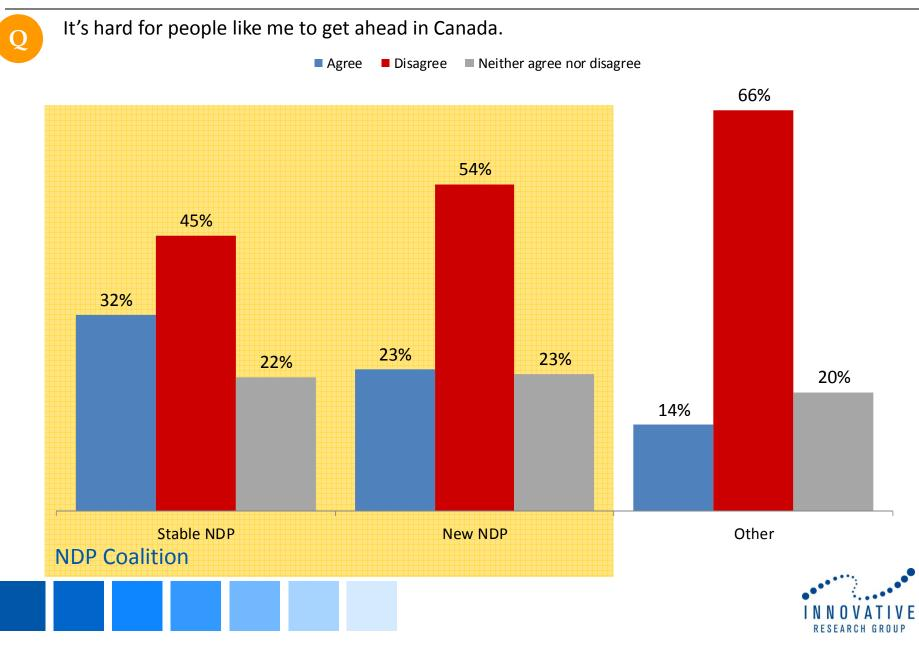
Do you think the best approach to drug abuse is to (ROTATE) treat the use of illegal drugs as a crime and get tough on enforcement of drug laws among addicts OR treat the use of illegal drugs as an illness and focus on prevention and treatment for addicts?



And Again ...



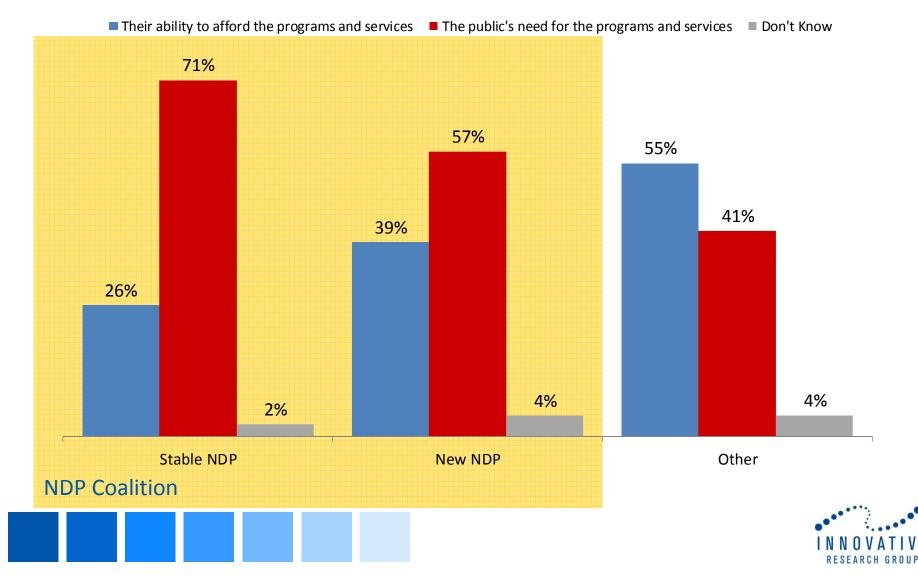
New Additions a Little Less Alienated



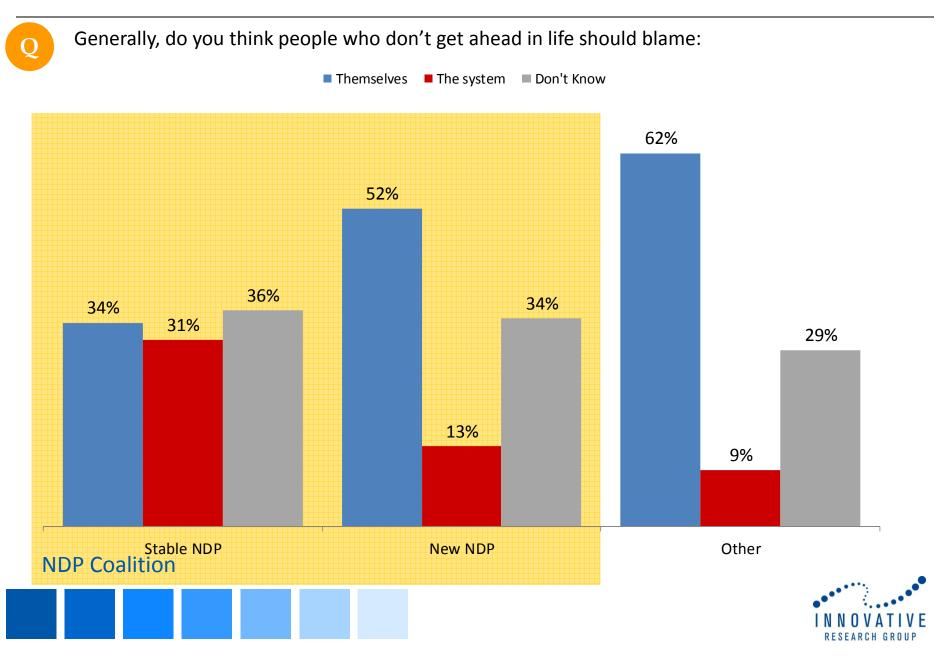
New Additions More Fiscally Conservative

 \mathbf{O}

When governments make major decisions concerning spending on programs and services, do you think they should be basing their decisions mainly on...

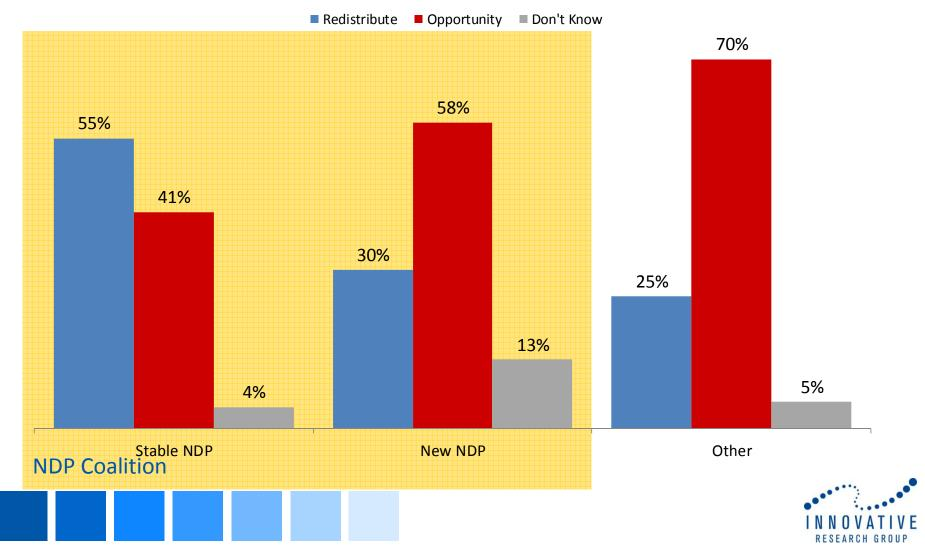


New Additions More Economically Populist



NDP Coalition Divided on Core Social Democratic Ideal

Is the main role of government: 1) to create opportunity so that everyone can compete on their own to be the best they can be, or 2) to redistribute wealth so that the poor and the disadvantaged have more than they would if left on their own?



The Chess Club Debate





Is There More Than One Valid Way to Measure Vote?

• If an election were held today, which party would you vote for? RANDOMIZE AND READ LIST

OR

• How likely are you to vote for each of the following federal political parties? RANDOMIZE AND READ LIST





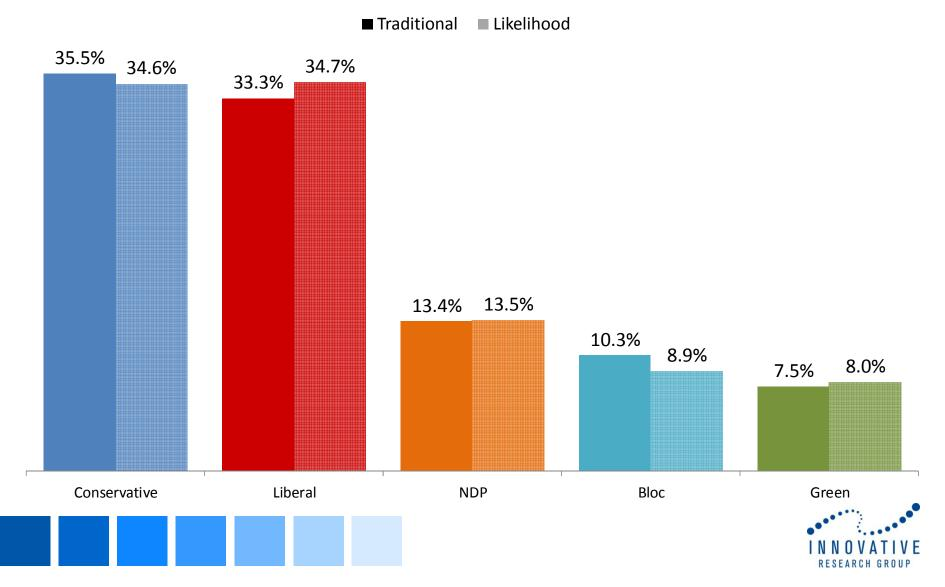
Decided Vote Looks the Same Regardless of How You

Measure It

 \mathbf{O}

Traditional, "If an election were held today which party would you vote for?" versus, "In general, how likely are you to vote for each of the following parties?" January 2007

31



Digging deeper, ambivalent voters may come disproportionately from different parties

		Traditional Vote Question					
		Conservative	Liberal	NDP	Bloc	Green	DK/None
	Conservative	84.1%	0.4%	1.0%	0.0%	0.8%	5.3%
	Liberal	0.8%	77.7%	0.5%	0.0%	2.1%	7.9%
estion	NDP	0.4%	1.6%	76.7%	0.0%	0.8%	3.2%
Likelihood Question	Bloc	0.5%	0.3%	0.7%	90.7%	0.4%	2.1%
Likelih	Green	0.3%	0.8%	0.2%	0.0%	68.6%	5.3%
	Ambivalent	14.0%	19.2%	20.8%	9.3%	27.2%	76.3%
	Total	100.0%	100.0%	100.0%	100.0%	100.0%	100.0%
	Ν	1038	1041	403	268	239	190

Traditional Vote Question





Five Things To Remember

- 1. You can win a majority government advocating a minority view.
- 2. The NDP should thank the PQ for creating the moment that pushed them into the consideration set.
- 3. There is a strong 'progressive' consensus underpinning the new NDP coalition.
- 4. Economic values are more problematic for the NDP
- 5. There is more than one way to ask the vote question.







Research-based strategic advice.

Public Affairs • Corporate Communications • Fundraising

All intellectual property rights, including without limitation all copyright and know-how in the research techniques, research specifications or any information or material provided in this document, shall remain the property of, and are confidential to Innovative Research Group Inc. As such, any information contained herein may not be reproduced or translated, stored in a retrieval system, or transmitted in any form, or by any means, electronic, mechanical, photocopying or otherwise to third parties without the prior written permission of Innovative Research Group Inc. For more information, please contact:

Greg Lyle Managing Director Innovative Research Group Inc. 56 The Esplanade, Suite 310 Toronto ON | M5E 1A7

(t) 416-642-6429(f) 416-640-5988(e) glyle@innovativeresearch.cawww.innovativeresearch.ca

© Copyright 2011 Innovative Research Group Inc.